# DEEP REWIRING: TRAINING VERY SPARSE DEEP NET-WORKS

Guillaume Bellec, David Kappel, Wolfgang Maass & Robert Legenstein Institute for Theoretical Computer Science Graz University of Technology Austria {bellec,kappel,maass,legenstein}@igi.tugraz.at

## ABSTRACT

Neuromorphic hardware tends to pose limits on the connectivity of deep networks that one can run on them. But also generic hardware and software implementations of deep learning run more efficiently on sparse networks. Several methods exist for pruning connections of a neural network after it was trained without connectivity constraints. We present an algorithm, DEEP R, that enables us to train directly a sparsely connected neural network. DEEP R automatically rewires the network during supervised training so that connections are there where they are most needed for the task, while its total number is all the time strictly bounded. We demonstrate that DEEP R can be used to train very sparse feedforward and recurrent neural networks on standard benchmark tasks with just a minor loss in performance. DEEP R is based on a rigorous theoretical foundation that views rewiring as stochastic sampling of network configurations from a posterior.

## **1** INTRODUCTION

Network connectivity is one of the main determinants for whether a neural network can be efficiently implemented in hardware or simulated in software. For example, it is mentioned in Jouppi et al. (2017) that in Google's tensor processing units (TPUs), weights do not normally fit in on-chip memory for neural network applications despite the small 8 bit weight precision on TPUs. Memory is also the bottleneck in terms of energy consumption in TPUs and FPGAs (Han et al., 2017; Iandola et al., 2016). For example, for an implementation of a long short term memory network (LSTM), memory reference consumes more than two orders of magnitude more energy than ALU operations (Han et al., 2017). The situation is even more critical in neuromorphic hardware, where either hard upper bounds on network connectivity are unavoidable (Schemmel et al., 2010; Merolla et al., 2014) or fast on-chip memory of local processing cores is severely limited, for example the 96 MByte local memory of cores in the SpiNNaker system (Furber et al., 2014). This implementation bottleneck will become even more severe in future applications of deep learning when the number of neurons in layers will increase, causing a quadratic growth in the number of connections between them.

Evolution has apparently faced a similar problem when evolving large neuronal systems such as the human brain, given that the brain volume is dominated by white matter, i.e., by connections between neurons. The solution found by evolution is quite convincing. Synaptic connectivity in the brain is highly dynamic in the sense that new synapses are constantly rewired, especially during learning (Holtmaat et al., 2005; Stettler et al., 2006; Attardo et al., 2015; Chambers & Rumpel, 2017). In other words, rewiring is an integral part of the learning algorithms in the brain, rather than a separate process.

We are not aware of previous methods for simultaneous training and rewiring in artificial neural networks, so that they are able to stay within a strict bound on the total number of connections throughout the learning process. There are however several heuristic methods for pruning a larger network (Han et al., 2015b;a; Collins & Kohli, 2014; Yang et al., 2015; Srinivas & Babu, 2015), that is, the network is first trained to convergence, and network connections and / or neurons are pruned only subsequently. These methods are useful for downloading a trained network on neuromorphic hardware, but not for on-chip training. A number of methods have been proposed that are capa-

ble of reducing connectivity during training (Collins & Kohli, 2014; Jin et al., 2016; Narang et al., 2017). However, these algorithms usually start out with full connectivity. Hence, besides reducing computational demands only partially, they cannot be applied when computational resources (such as memory) is bounded throughout training.

Inspired by experimental findings on rewiring in the brain, we propose in this article deep rewiring (DEEP R), an algorithm that makes it possible to train deep neural networks under strict connectivity constraints. In contrast to many previous pruning approaches that were based on heuristic arguments, DEEP R is embedded in a thorough theoretical framework. DEEP R is conceptually different from standard gradient descent algorithms in two respects. First, each connection has a predefined sign. Specifically, we assign to each connection k a connection parameter  $\theta_k$  and a constant sign  $s_k \in \{-1, 1\}$ . For non-negative  $\theta_k$ , the corresponding network weight is given by  $w_k = s_k \theta_k$ . In standard backprop, when the absolute value of a weight is moved through 0, it becomes a weight with the opposite sign. In contrast, in DEEP R a connection vanishes in this case ( $w_k = 0$ ), and a randomly drawn other connection is tried out by the algorithm. Second, in DEEP R, gradient descent is combined with a random walk in parameter space. This modification leads to important functional differences.

In fact, our theoretical analysis relates DEEP R to a process that samples network configurations (i.e., network connectivity, weights, and biases) from the posterior distribution of configurations, that is, the distribution that combines the data likelihood and the connectivity prior in a Bayes optimal manner. As a result, the algorithm continues to rewire connections even when the performance has converged. We show that this feature enables DEEP R to adapt the network connectivity structure online when the task demands are drifting.

We show on several benchmark tasks that with DEEP R, the connectivity of several deep architectures — fully connected deep networks, convolutional nets, and recurrent networks (LSTMs) — can be constrained to be extremely sparse throughout training with a marginal drop in performance. In one example, a standard feed forward network trained on the MNIST dataset, we achieved good performance with 1 % of the connectivity of the fully connected counterpart. We show that DEEP R reaches a similar performance level as state-of-the-art pruning algorithms where training starts with the full connectivity matrix. If the target connectivity is very sparse (a few percent of the full connectivity), DEEP R outperformed these pruning algorithms.

# 2 REWIRING IN DEEP NEURAL NETWORKS

Stochastic gradient descent (SGD) and its modern variants (Kingma & Ba, 2014; Tieleman & Hinton, 2012) implemented through the Error Backpropagation algorithm is the dominant learning paradigm of contemporary deep learning applications. For a given list of network inputs X and target network outputs  $Y^*$ , gradient descent iteratively moves the parameter vector  $\theta$ in the direction of the negative gradient of an error function  $E_{X,Y^*}(\theta)$  such that a local minimum of  $E_{X,Y^*}(\theta)$  is eventually reached.

A more general view on neural network training is provided by a probabilistic interpretation of the learning problem (Bishop, 2006; Neal, 1992). In this probabilistic learning framework, the deterministic network output is interpreted as defining a probability distribution  $p_{\mathcal{N}} (\mathbf{Y} \mid \mathbf{X}, \boldsymbol{\theta})$  over outputs  $\mathbf{Y}$  for the given input  $\mathbf{X}$  and the given network parameters  $\boldsymbol{\theta}$ . The goal of training is then to find parameters that maximize the likelihood  $p_{\mathcal{N}} (\mathbf{Y}^* \mid \mathbf{X}, \boldsymbol{\theta})$  of the training targets under this model (maximum likelihood learning). Training can again be performed by gradient descent on an equivalent error function that is usually given by the negative log-likelihood  $E_{\mathbf{X},\mathbf{Y}^*}(\boldsymbol{\theta}) = -\log p_{\mathcal{N}} (\mathbf{Y}^* \mid \mathbf{X}, \boldsymbol{\theta})$ .

Going one step further in this reasoning, a full Bayesian treatment adds prior beliefs about the network parameters through a prior distribution  $p_S(\theta)$  (we term this distribution the structural prior for reasons that will become clear below) over parameter values  $\theta$  and the training goal is formulated via the posterior distribution over parameters  $\theta$ . The training goal that we consider in this article is to produce sample parameter vectors which have a high probability under the posterior distribution  $p^*(\theta | \mathbf{X}, \mathbf{Y}^*) \propto p_S(\theta) \cdot p_N(\mathbf{Y}^* | \mathbf{X}, \theta)$ . More generally, we are interested in a target distribution  $p^*(\theta)$  that is a tempered version of the posterior, i.e., we define the training goal as follows:

produce sample parameter vectors  $\boldsymbol{\theta}$  with high probability in  $p^*(\boldsymbol{\theta}) = \frac{1}{Z} p^*(\boldsymbol{\theta} | \mathbf{X}, \mathbf{Y}^*)^{\frac{1}{T}}$ ,

(1)

where Z is a normalizing constant and T is a temperature parameter. For T = 1 we recover the posterior distribution, for T > 1 the peaks of the posterior are flattened, and for T < 1 the distribution is sharpened, leading to higher probabilities for parameter settings with better performance.

**The DEEP R algorithm:** In many situations, network connectivity is strictly limited during training, for instance because of hardware memory limitations. Then the limiting factor for a training algorithm is the maximal connectivity ever needed during training. DEEP R guarantees such a hard limit. DEEP R achieves the learning goal (1) on *network configurations*, that is, it not only samples the network weights and biases, but also the connectivity under the given constraints. This is achieved by introducing the following mapping from network parameters  $\theta$  to network weights w:

A connection parameter  $\theta_k$  and a constant sign  $s_k \in \{-1, 1\}$  are assigned to each connection k. If  $\theta_k$  is negative, we say that the connection k is *dormant*, and the corresponding weight is  $w_k = 0$ . Otherwise, the connection is considered *active*, and the corresponding weight is  $w_k = s_k \theta_k$ . Hence, each  $\theta_k$  encodes (a) whether the connection is active in the network, and (b) the weight of the connection if it is active. Note that we use here a single index k for each connection / weight instead of the more usual double index that defines the sending and receiving neuron. This connection-centric indexing is more natural for our rewiring algorithms where the connections are in the focus rather than the neurons. Using this mapping, sampling from the posterior over  $\theta$  is equivalent to sampling from the posterior over network configurations, that is, the network connectivity structure and the network weights.

<sup>1</sup> for i in  $[1, N_{iterations}]$  do

for all active connections  $k \ (\theta_k \ge 0)$  do 2  $\theta_k \leftarrow \theta_k - \eta \frac{\partial}{\partial \theta_k} E_{\mathbf{X}, \mathbf{Y}^*}(\boldsymbol{\theta}) - \eta \alpha + \sqrt{2\eta T} \nu_k;$ **if**  $\theta_k < 0$  **then** set connection k dormant ; 3 4 end 5 while number of active connections lower than K do 6 select a dormant connection k' with uniform probability and activate it; 7  $\theta_{k'} \leftarrow 0$ 8 end 9 end 10

Algorithm 1: Pseudo code of the DEEP R algorithm.  $\nu_k$  is sampled from a zero-mean Gaussian of unit variance independently for each active and each update step. Note that the gradient of the error  $E_{\mathbf{X},\mathbf{Y}^*}(\boldsymbol{\theta})$  is computed by backpropagation over a mini-batch in practice.

DEEP R is defined in Algorithm 1. Gradient updates are performed only on parameters of active connections (line 3). The derivatives of the error function  $\frac{\partial}{\partial \theta_k} E_{\mathbf{X},\mathbf{Y}^*}(\boldsymbol{\theta})$  can be computed in the usual way, most commonly with the backpropagation algorithm. Since we consider only classification problems in this article, we used the cross-entropy error for the experiments in this article. The third term in line 3  $(-\eta \alpha)$  is an  $\ell_1$  regularization term, but other regularizers could be used as well.

A conceptual difference to gradient descent is introduced via the last term in line 3. Here, noise  $\sqrt{2\eta T} \nu_k$  is added to the update, where the temperature parameter T controls the amount of noise and  $\nu_k$  is sampled from a zero-mean Gaussian of unit variance independently for each parameter and each update step. The last term alone would implement a random walk in parameter space. Hence, the whole line 3 of the algorithm implements a combination of gradient descent on the regularized error function with a random walk. Our theoretical analysis shows that this random walk behavior has an important functional consequence, see the paragraph after the next for a discussion on the theoretical properties of DEEP R.

The rewiring aspect of the algorithm is captured in lines 4 and 6–9 in Algorithm (1). Whenever a parameter  $\theta_k$  becomes smaller than 0, the connection is set dormant, i.e., it is deleted from the network and no longer considered for updates (line 4). For each connection that was set to the dormant state, a new connection k' is chosen randomly from the uniform distribution over dormant connections, k' is activated and its parameter is initialized to 0. This rewiring strategy (a) ensures that exactly K connections are active at any time during training (one initializes the network with K active connections), and (b) that dormant connections do not need any computational demands except for drawing connections to be activated. Note that for sparse networks, it is efficient to keep

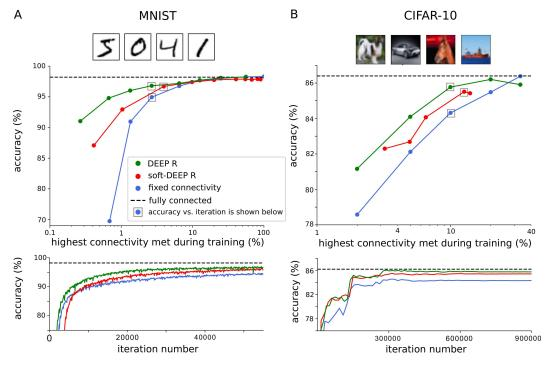


Figure 1: Visual pattern recognition with sparse networks during training. Sample training images (top), test classification accuracy after training for various connectivity levels (middle) and example test accuracy evolution during training (bottom) for a standard feed forward network trained on MNIST (A) and a CNN trained on CIFAR-10 (B). Accuracies are shown for various algorithms. Green: DEEP R; red: soft-DEEP R; blue: SGD with initially fixed sparse connectivity; dashed gray: SGD, fully connected. Since soft-DEEP R does not guarantee a strict upper bound on the connectivity, accuracies are plotted against the highest connectivity ever met during training (middle panels). Iteration number refers to the number of parameter updates during training.

only a list of active connections and none for the dormant connections. Then, one can efficiently draw connections from the whole set of possible connections and reject those that are already active.

We provide a theoretical analysis of this algorithm in Section 4. Since the updates are stochastic, one cannot predict the exact network configuration after any number of updates. However, one can describe the evolution of the distribution of network configurations. Our analysis in Section 4 shows that under some simplifying assumptions, this distribution converges to a unique stationary distribution, that is, a distribution that will no longer change under the updates. Further, the stationary distribution is given by the target distribution of network configurations (1) where the prior  $p_S(\theta)$  is given by a uniform distribution over connectivity matrices that fulfill the connectivity constraint of K active connections and an exponential prior on the weights of these active connections.

## 3 EXPERIMENTS

**Rewiring in fully connected and in convolutional networks:** We first tested the performance of DEEP R on MNIST and CIFAR-10. For MNIST, we considered a fully connected feed-forward network used in Han et al. (2015b) to benchmark pruning algorithms. It has two hidden layers of 300 and 100 neurons respectively and a 10-fold softmax output layer. On the CIFAR-10 dataset, we used a convolutional neural network (CNN) with two convolutional followed by two fully connected layers. For reproducibility purposes the network architecture and all parameters of this CNN were taken from the official tutorial of Tensorflow. On CIFAR-10, we used a decreasing learning rate and a cooling schedule to reduce the temperature parameter T over iterations (see Appendix A for details on all experiments).

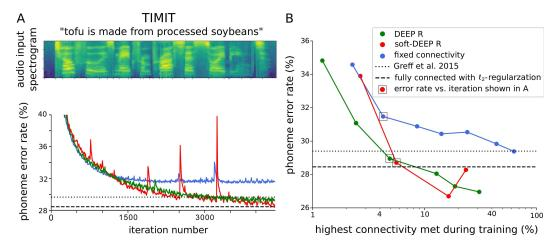


Figure 2: **Rewiring in recurrent neural networks.** Network performance for one example run (A) and at various connectivity levels (B) as in Fig. 1 for an LSTM network trained on the TIMIT dataset with DEEP R (green), soft-DEEP R (red) and a network with fixed random connectivity (blue). Dotted line: fully connected LSTM trained without regularization as reported in Greff et al. (2017). Thick dotted line: fully connected LSTM with  $\ell_2$  regularization.

For each task, we performed four training sessions. First, we trained a network with DEEP R. In the CNN, the first convolutional layer was kept fully connected while we allowed rewiring of the second convolutional layer. Second, we tested another algorithm, soft-DEEP R, which is a simplified version of DEEP R that does however not guarantee a strict connectivity constraint (see Section 4 for a description). Third, we trained a network in the standard manner without any rewiring or pruning to obtain a baseline performance. Finally, we trained a network with a connectivity that was randomly chosen before training and kept fixed during the optimization. The connectivity was however not completely random. Rather each layer received a number of connections that was the same as the number found by soft-DEEP R. The performance of this network is expected to be much better than a network where all layers are treated equally.

Fig. 1 shows the performance of these algorithms on MNIST (panel A) and on CIFAR-10 (panel B). DEEP R reaches a classification accuracy of 96.2 % when constrained to 1.3 % connectivity. To evaluate precisely the accuracy that is reachable with 1.0 % connectivity, we did an additional experiment where we doubled the number of training epochs. DEEP R reached a classification accuracy of 96.3% (less than 2 % drop in comparison to the fully connected baseline). Training on fixed random connectivity performed surprisingly well for connectivities around 10 %, possibly due to the large redundancy in the MNIST images. Soft-DEEP R does not guarantee a strict upper bound on the network connectivity. When considering the maximum connectivity ever seen during training, soft-DEEP R performed consistently worse than DEEP R for networks where this maximum connectivity was low. On CIFAR-10, the classification accuracy of DEEP R was 84.1 % at a connectivity level of 5 %. The performance of DEEP R at 20 % connectivity was close to the performance of the fully connected network.

To study the rewiring properties of DEEP R, we monitored the number of newly activated connections per iteration (i.e., connections that changed their status from dormant to active in that iteration). We found that after an initial transient, the number of newly activated connections converged to a stable value and remained stable even after network performance has converged, see Appendix B.

**Rewiring in recurrent neural networks:** In order to test the generality of our rewiring approach, we also considered the training of recurrent neural networks with backpropagation through time (BPTT). Recurrent networks are quite different from their feed forward counterparts in terms of their dynamics. In particular, they are potentially unstable due to recurrent loops in inference and training signals. As a test bed, we considered an LSTM network trained on the TIMIT data set. In our rewiring algorithms, all connections were potentially available for rewiring, including connections to gating units. From the TIMIT audio data, MFCC coefficients and their temporal derivatives were

computed and fed into a bi-directional LSTMs with a single recurrent layer of 200 cells followed by a softmax to generate the phoneme likelihood (Graves & Schmidhuber, 2005), see Appendix A.

We considered as first baseline a fully connected LSTM with standard BPTT without regularization as the training algorithm. This algorithm performed similarly as the one described in Greff et al. (2017). It turned out however that performance could be significantly improved by including a regularizer in the training objective. We therefore considered the same setup with  $\ell_2$  regularization (cross-validated). This setup achieved a phoneme error rate of 28.3 %. We note that better results have been reported in the literature using the CTC cost function and deeper networks (Graves et al., 2013). For the sake of easy comparison however, we sticked here to the much simpler setup with a medium-sized network and the standard cross-entropy error function.

We found that connectivity can be reduced significantly in this setup with our algorithms, see Fig. 2. Both algorithms, DEEP R and soft-DEEP R, performed even slightly better than the fully connected baseline at connectivities around 10 %, probably due to generalization issues. DEEP R outperformed soft-DEEP R at very low connectivities and it outperformed BPTT with fixed random connectivity consistently at any connectivity level considered.

**Comparison to algorithms that cannot be run on very sparse networks:** We wondered how much performance is lost when a strict connectivity constraint has to be taken into account during training as compared to pruning algorithms that only achieve sparse networks after training. To this end, we compared the performance of DEEP R and soft-DEEP R to recently proposed pruning algorithms:  $\ell_1$ -shrinkage (Tibshirani, 1996; Collins & Kohli, 2014) and the pruning algorithm proposed by Han et al. (2015b).  $\ell_1$ -shrinkage uses simple  $\ell_1$ -norm regularization and finds network solutions with a connectivity that is comparable to the state of the art (Collins & Kohli, 2014; Yu et al., 2012). We chose this one since it is relatively close to DEEP R with the difference that it does not implement rewiring. The pruning algorithm from Han et al. (2015b) is more complex and uses a projection of network weights on a  $\ell_0$  constraint. Both algorithms prune connections starting from the fully connected network. The hyper-parameters such as learning rate, layer size, and weight decay coefficients were kept the same in all experiments. We validated by an extensive parameter search that these settings were good settings for the comparison algorithms, see Appendix A.

Results for the same setups as considered above (MNIST, CIFAR-10, TIMIT) are shown in Fig. 3. Despite the strict connectivity constraints, DEEP R and soft-DEEP R performed slightly better than the unconstrained pruning algorithms on CIFAR-10 and TIMIT at all connectivity levels considered. On MNIST, pruning was slightly better for larger connectivities. On MNIST and TIMIT, pruning and  $\ell_1$ -shrinkage failed completely for very low connectivities while rewiring with DEEP R or soft-DEEP R still produced reasonable networks in this case.

One interesting observation can be made for the error rate evolution of the LSTM on TIMIT (Fig. 3D). Here, both  $\ell_1$ -shrinkage and pruning induced large sudden increases of the error rate, possibly due to instabilities induced by parameter changes in the recurrent network. In contrast, we observed only small glitches of this type in DEEP R. This indicates that sparsification of network connectivity is harder in recurrent networks due to potential instabilities, and that DEEP R is better suited to avoid such instabilities. The reason for this advantage of DEEP R is however not clear.

**Transfer learning is supported by DEEP R:** If the temperature parameter T is kept constant during training, the proposed rewiring algorithms do not converge to a static solution but explore continuously the posterior distribution of network configurations. As a consequence, rewiring is expected to adapt to changes in the task in an on line manner. If the task demands change in an online learning setup, one may hope that a transfer of invariant aspects of the tasks occurs such that these aspects can be utilized for faster convergence on later tasks (transfer learning). To verify this hypothesis, we performed one experiment on the MNIST dataset where the class to which each output neuron should respond to was changed after each training epoch (class-shuffled MNIST task). Fig. 4A shows the performance of a network trained with DEEP R in the class-shuffled MNIST task. One can observe that performance recovered after each shuffling of the target classes. More importantly, we found a clear trend of increasing classification accuracy even across shuffles. This indicates a form of transfer learning in the network such that information about the previous tasks (i.e., the previous target-shuffled MNIST instances) was preserved in the network and utilized in the following instances. We hypothesized for the reason of this transfer that early layers developed

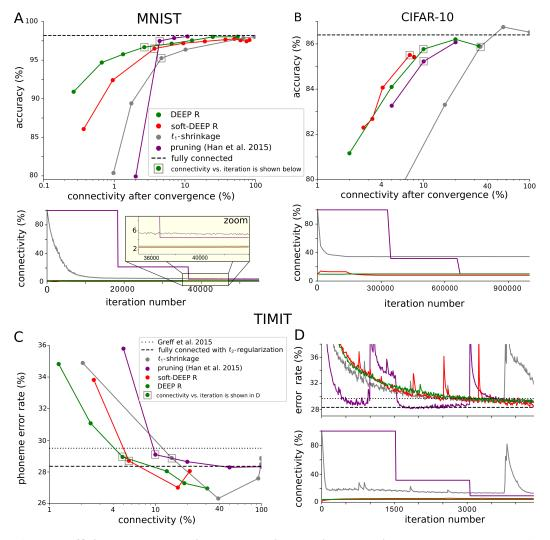


Figure 3: Efficient network solutions under strict sparsity constraints. Accuracy and connectivity obtained by DEEP R and Soft-DEEP R in comparison to those achieved by pruning (Han et al., 2015b) and  $\ell_1$ -shrinkage (Tibshirani, 1996; Collins & Kohli, 2014). A, B) Accuracy against the connectivity for MNIST (A) and CIFAR-10 (B). For each algorithm, one network with a decent compromise between accuracy and sparsity is chosen (small gray boxes) and its connectivity across training iterations is shown below. C) Performance on the TIMIT dataset. D) Phoneme error rates and connectivities across iteration number for representative training sessions.

features that were invariant to the target shuffling and did not need to be re-learned in later task instances. To verify this hypothesis, we computed the following two quantities. First, in order to quantify the speed of parameter dynamics in different layers, we computed the correlation between the layer weight matrices of two subsequent training epoch (Fig. 4B). Second, in order to quantify the speed of change of network dynamics in different layers, we computed the correlation between the neuron outputs of a layer in subsequent epochs (Fig. 4C). We found that the correlation between weights and layer outputs increased across training epochs and were significantly larger in early layers. This supports the hypothesis that early network layers learned features invariant to the shuffled coding convention of the output layer.

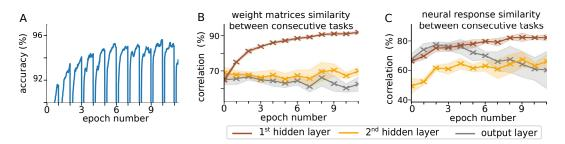


Figure 4: **Transfer learning with DEEP R.** The target labels of the MNIST data set were shuffled after every epoch. **A**) Network accuracy vs. training epoch. The increase of network performance across tasks (epochs) indicates a transfer of knowledge between tasks. **B**) Correlation between weight matrices of subsequent epochs for each network layer. **C**) Correlation between neural activity vectors of subsequent epochs for each network layer. The transfer is most visible in the first hidden layer, since weights and outputs of this layer are correlated across tasks.

## 4 CONVERGENCE PROPERTIES OF DEEP R AND SOFT-DEEP R

The theoretical analysis of DEEP R is somewhat involved due to the implemented hard constraints. We therefore first introduce and discuss here another algorithm, soft-DEEP R where the theoretical treatment of convergence is more straight forward. In contrast to standard gradient-based algorithms, this convergence is not a convergence to a particular parameter vector, but a convergence to the target distribution over network configurations Eq. (1).

<sup>1</sup> for *i* in  $[1, N_{iterations}]$  do for all active connections  $k \ (\theta_k \ge 0)$  do  $\theta_k \leftarrow \theta_k - \eta \frac{\partial}{\partial \theta_k} E_{\mathbf{X}, \mathbf{Y}^*}(\boldsymbol{\theta}) - \eta \alpha + \sqrt{2\eta T} \nu_k;$ if  $\theta_k < 0$  then set connection k dormant; 2 3 4 end 5 for all dormant connections k ( $\theta_k < 0$ ) do 6  $\begin{aligned} \theta_k &\leftarrow \theta_k + \sqrt{2\eta T} \, \nu_k; \\ \theta_k &\leftarrow \max\{\theta_k, \theta_{\min}\}; \end{aligned}$ 7 8 if  $\theta_k \ge 0$  then set connection k active ; q 10 end

11 end

Algorithm 2: Pseudo code of the soft-DEEP R algorithm.  $\theta_{\min} < 0$  is a constant that defines a lower boundary for negative  $\theta_k$ s.

**Convergence properties of soft-DEEP R:** The soft-DEEP R algorithm is given in Algorithm 2. Note that the updates for active connections are the same as for DEEP R (line 3). Also the mapping from parameters  $\theta_k$  to weights  $w_k$  is the same as in DEEP R. The main conceptual difference to DEEP R is that connection parameters continue their random walk when dormant (line 7). Due to this random walk, connections will be re-activated at random times when they cross zero. Therefore, soft-DEEP R does not impose a hard constraint on network connectivity but rather uses the  $\ell_1$  norm regularization to impose a soft-constraint.

Since dormant connections have to be simulated, this algorithm is computationally inefficient for sparse networks. An approximation could be used where silent connections are re-activated at a constant rate, leading to an algorithm very similar to DEEP R. DEEP R adds to that the additional feature of a strict connectivity constraint.

The central result for soft-DEEP R has been proven in the context of spiking neural networks in (Kappel et al., 2015) in order to understand rewiring in the brain from a functional perspective. The same theory however also applies to standard deep neural networks. To be able to apply standard mathematical tools, we consider parameter dynamics in continuous time. In particular, consider the

following stochastic differential equation (SDE)

$$d\theta_k = \beta \left. \frac{\partial}{\partial \theta_k} \log p^*(\boldsymbol{\theta} | \mathbf{X}, \mathbf{Y}^*) \right|_{\boldsymbol{\theta}^t} dt + \sqrt{2\beta T} \, d\mathcal{W}_k , \qquad (2)$$

where  $\beta$  is the equivalent to the learning rate and  $\frac{\partial}{\partial \theta_k} \log p^*(\theta | \mathbf{X}, \mathbf{Y}^*) \Big|_{\theta^t}$  denotes the gradient of the log parameter posterior evaluated at the parameter vector  $\theta^t$  at time t. The term  $d\mathcal{W}_k$  denotes the infinitesimal updates of a standard Wiener process. This SDE describes gradient ascent on the log posterior combined with a random walk in parameter space. We show in Appendix C that the unique stationary distribution of this parameter dynamics is given by  $p^*(\theta) = \frac{1}{Z} p^*(\theta | \mathbf{X}, \mathbf{Y}^*)^{\frac{1}{T}}$ .

Since we considered classification tasks in this article, we interpret the network output as a multinomial distribution over class labels. Then, the derivative of the log likelihood is equivalent to the derivative of the negative cross-entropy error. Together with an  $\ell_1$  regularization term for the prior, and after discretization of time, we obtain the update of line 3 in Algorithm 2 for non-negative parameters. For negative parameters, the first term in Eq. (2) vanishes since the network weight is constant zero there. This leads to the update in line 7. Note that we introduced a reflecting boundary at  $\theta_{\min} < 0$  in the practical algorithm to avoid divergence of parameters (line 8).

**Convergence properties of DEEP R:** A detailed analysis of the stochastic process that underlies the algorithm is provided in Appendix D. Here we summarize the main findings of this analysis. Each iteration of DEEP R in Algorithm 1 consists of two parts: In the first part (lines 2-5) all connections that are currently active are advanced, while keeping the other parameters at 0. In the second part (lines 6-9) the connections that became dormant during the first step are randomly replenished.

To describe the connectivity constraint over the K connections we introduce the binary constraint vector  $\mathbf{c} \in \{0, 1\}^K$  which represents the set of active connections, i.e., element  $c_k$  of  $\mathbf{c}$  is 1 if connection k is allowed to be active and zero else. In Theorem 2 of Appendix D, we link DEEP R to a theoretical framework which realizes a sampling process that simultaneously samples from the posterior distribution (1) under the constraint  $\mathbf{c}$  of maintaining M active connections and the constraint vector from a prior distribution  $p(\mathbf{c})$ , i.e., from the stationary distribution given by the joint probability

$$p^{*}(\boldsymbol{\theta}, \mathbf{c} | \mathbf{X}, \mathbf{Y}^{*}) = \frac{1}{\mathcal{Z}} p^{*}(\boldsymbol{\theta} | \mathbf{c}, \mathbf{X}, \mathbf{Y}^{*}) p(\mathbf{c}) , \qquad (3)$$

where  $p(\mathbf{c})$  is a uniform prior over all possible connectivities with M active connections and  $p^*(\boldsymbol{\theta} | \mathbf{c}, \mathbf{X}, \mathbf{Y}^*)$  is the posterior for the given constraint vector  $\mathbf{c}$ . We conclude that DEEP R solves a constraint optimization problem by sampling parameter vectors  $\boldsymbol{\theta}$  with high learning performance and with constrained connectivity. The algorithm will therefore spend most time in network configurations where the connectivity supports the parameter learning, such that, connections with large support under the objective function (1) will be maintained active with high probability, while other connections are randomly tested and discarded if found not useful.

## 5 CONCLUSIONS

We have presented a method for modifying backprop and backprop-through-time so that not only the weights of connections, but also the connectivity graph is simultaneously optimized during training. This can be achieved while staying always within a given bound on the total number of connections. When the absolute value of a weight is moved by backprop through 0, it becomes a weight with the opposite sign. In contrast, in DEEP R a connection vanishes in this case (more precisely: becomes dormant), and a randomly drawn other connection is tried out by the algorithm. This setup requires that, like in neurobiology, the sign of a weight does not change during learning. Another essential ingredient of DEEP R is that it superimposes the gradient-driven dynamics of each weight with a random walk. This feature can be viewed as another inspiration from neurobiology (Mongillo et al., 2017). An important property of DEEP R is that — in spite of its stochastic ingredient — its overall learning dynamics remains theoretically tractable: Not as gradient descent in the usual sense, but as convergence to a stationary distribution of network configurations which assigns the largest probabilities to the best-performing network configurations. An automatic benefit of this ongoing

stochastic parameter dynamics is that the training process immediately adjusts to changes in the task, while simultaneously transferring previously gained competences of the network (see Fig. 4).

We have demonstrated in Fig. 1–3 that DEEP R endows sparse and very sparse networks with powerful learning capabilities. Due to its stochastic nature, various methods from stochastic optimization are in principle applicable to the algorithm. For example, while we kept the noise level (i.e., the temperature T) fixed during training for MNIST and TIMIT, a cooling schedule like in simulated annealing enhanced the learning performance for CIFAR-10.

**Acknowledgements** Written under partial support by the Human Brain Project of the European Union #720270, and the Austrian Science Fund (FWF): I 3251-N33. We thank Franz Pernkopf and Matthias Zöhrer for useful comments regarding the TIMIT experiment.

#### REFERENCES

- Alessio Attardo, James E Fitzgerald, and Mark J Schnitzer. Impermanence of dendritic spines in live adult ca1 hippocampus. *Nature*, 523(7562):592–596, 2015.
- Christopher M Bishop. Pattern recognition and machine learning. Springer, 2006.
- Anna R Chambers and Simon Rumpel. A stable brain from unstable components: Emerging concepts, implications for neural computation. *Neuroscience*, 2017.
- Maxwell D. Collins and Pushmeet Kohli. Memory bounded deep convolutional networks. *arXiv preprint arXiv:1412.1442*, 2014.
- Steve B Furber, Francesco Galluppi, Steve Temple, and Luis A Plana. The spinnaker project. Proceedings of the IEEE, 102(5):652–665, 2014.
- Alex Graves and Jürgen Schmidhuber. Framewise phoneme classification with bidirectional LSTM and other neural network architectures. *Neural Networks*, 18(5):602–610, 2005.
- Alex Graves, Abdel-rahman Mohamed, and Geoffrey Hinton. Speech recognition with deep recurrent neural networks. In Acoustics, Speech and Signal Processing (ICASSP), 2013 IEEE International Conference on, pp. 6645–6649. IEEE, 2013.
- Klaus Greff, Rupesh K Srivastava, Jan Koutník, Bas R Steunebrink, and Jürgen Schmidhuber. LSTM: A search space odyssey. *IEEE transactions on neural networks and learning systems*, 2017.
- Song Han, Huizi Mao, and William J. Dally. Deep compression: Compressing deep neural networks with pruning, trained quantization and huffman coding. *arXiv preprint arXiv:1510.00149*, 2015a.
- Song Han, Jeff Pool, John Tran, and William Dally. Learning both weights and connections for efficient neural network. In Advances in Neural Information Processing Systems, pp. 1135–1143, 2015b.
- Song Han, Junlong Kang, Huizi Mao, Yiming Hu, Xin Li, Yubin Li, Dongliang Xie, Hong Luo, Song Yao, Yu Wang, et al. ESE: Efficient speech recognition engine with sparse LSTM on FPGA. In FPGA, pp. 75–84, 2017.
- Anthony JGD Holtmaat, Joshua T Trachtenberg, Linda Wilbrecht, Gordon M Shepherd, Xiaoqun Zhang, Graham W Knott, and Karel Svoboda. Transient and persistent dendritic spines in the neocortex in vivo. *Neuron*, 45(2):279–291, 2005.
- Forrest N Iandola, Song Han, Matthew W Moskewicz, Khalid Ashraf, William J Dally, and Kurt Keutzer. SqueezeNet: AlexNet-level accuracy with 50x fewer parameters and < 0.5 MB model size. *arXiv preprint arXiv:1602.07360*, 2016.
- Xiaojie Jin, Xiaotong Yuan, Jiashi Feng, and Shuicheng Yan. Training skinny deep neural networks with iterative hard thresholding methods. arXiv preprint arXiv:1607.05423, 2016.
- Norman P Jouppi, Cliff Young, Nishant Patil, David Patterson, Gaurav Agrawal, Raminder Bajwa, Sarah Bates, Suresh Bhatia, Nan Boden, Al Borchers, et al. In-datacenter performance analysis of a tensor processing unit. arXiv preprint arXiv:1704.04760, 2017.
- David Kappel, Stefan Habenschuss, Robert Legenstein, and Wolfgang Maass. Network Plasticity as Bayesian Inference. *PLOS Computational Biology*, 11(11):e1004485, 2015.

- Diederik Kingma and Jimmy Ba. Adam: A method for stochastic optimization. *arXiv preprint* arXiv:1412.6980, 2014.
- K-F Lee and H-W Hon. Speaker-independent phone recognition using hidden markov models. *IEEE Transactions on Acoustics, Speech, and Signal Processing*, 37(11):1641–1648, 1989.
- Paul A Merolla, John V Arthur, Rodrigo Alvarez-Icaza, Andrew S Cassidy, Jun Sawada, Filipp Akopyan, Bryan L Jackson, Nabil Imam, Chen Guo, Yutaka Nakamura, et al. A million spiking-neuron integrated circuit with a scalable communication network and interface. *Science*, 345(6197):668–673, 2014.
- Gianluigi Mongillo, Simon Rumpel, and Yonatan Loewenstein. Intrinsic volatility of synaptic connections a challenge to the synaptic trace theory of memory. *Current Opinion in Neurobiology*, 46:7–13, 2017.
- Sharan Narang, Gregory Diamos, Shubho Sengupta, and Erich Elsen. Exploring sparsity in recurrent neural networks. arXiv preprint arXiv:1704.05119, 2017.
- Radford M Neal. Bayesian training of backpropagation networks by the hybrid monte carlo method. Technical report, Technical Report CRG-TR-92-1, Dept. of Computer Science, University of Toronto, 1992.
- Johannes Schemmel, Daniel Brüderle, Andreas Grübl, Matthias Hock, Karlheinz Meier, and Sebastian Millner. A wafer-scale neuromorphic hardware system for large-scale neural modeling. In *Circuits and systems* (ISCAS), proceedings of 2010 IEEE international symposium on, pp. 1947–1950. IEEE, 2010.
- Suraj Srinivas and R. Venkatesh Babu. Data-free parameter pruning for deep neural networks. *arXiv preprint* arXiv:1507.06149, 2015.
- Dan D Stettler, Homare Yamahachi, Wu Li, Winfried Denk, and Charles D Gilbert. Axons and synaptic boutons are highly dynamic in adult visual cortex. *Neuron*, 49(6):877–887, 2006.
- Robert Tibshirani. Regression shrinkage and selection via the lasso. *Journal of the Royal Statistical Society. Series B (Methodological)*, pp. 267–288, 1996.
- Tijmen Tieleman and Geoffrey Hinton. Lecture 6.5-RMSProp: Divide the gradient by a running average of its recent magnitude. *COURSERA: Neural networks for machine learning*, 4(2):26–31, 2012.
- Zichao Yang, Marcin Moczulski, Misha Denil, Nando de Freitas, Alex Smola, Le Song, and Ziyu Wang. Deep fried convnets. In *Proceedings of the IEEE International Conference on Computer Vision*, pp. 1476–1483, 2015.
- D. Yu, F. Seide, G. Li, and L. Deng. Exploiting sparseness in deep neural networks for large vocabulary speech recognition. In 2012 IEEE International Conference on Acoustics, Speech and Signal Processing (ICASSP), pp. 4409–4412, March 2012.

# A METHODS

**Choosing hyper-parameters for DEEP R:** The learning rate  $\eta$  is defined for each task independently (see task descriptions below). Considering that the number of active connections is given as a constraint, the remaining hyper parameters are the regularization coefficient  $\alpha$  and the temperature T. We found that the performance of DEEP R does not depend strongly on the temperature T. Yet, the choice of  $\alpha$  has to be done more carefully. For each dataset there was an ideal value of  $\alpha$ : one order of magnitude higher or lower typically lead to a substantial loss of accuracy.

In MNIST, 96.3% accuracy under the constraint of 1% connectivity was achieved with  $\alpha = 10^{-4}$ and T chosen so that  $T = \frac{\eta}{2}10^{-12}$ . In TIMIT,  $\alpha = 0.03$  and T = 0 (higher values of T could improve the performance slightly but it did not seem very significant). In CIFAR-10 a different  $\alpha$ was assigned to each connectivity matrix. To reach 84.1% accuracy with 5% connectivity we used in each layer from input to output  $\alpha = [0, 10^{-7}, 10^{-6}, 10^{-9}, 0]$ . The temperature is initialized with  $T = \eta \frac{\alpha^2}{18}$  and decays with the learning rate (see paragraph of the methods about CIFAR-10).

**Choosing hyper-parameters for soft-DEEP R:** The main difference between soft-DEEP R and DEEP R is that the connectivity is not given as a global constraint. This is a considerable drawback if one has strict constraint due to hardware limitation but it is also an advantage if one simply wants to generate very sparse network solutions without having a clear idea on the connectivities that are reachable for the task and architecture considered.

In any cases, the performance depends on the choice of hyper-parameters  $\alpha$ , T and  $\theta_{min}$ , but also unlike in DEEP R - these hyper parameters have inter-dependent relationships that one cannot ignore (as for DEEP R, the learning rate  $\eta$  is defined for each task independently). The reason why soft-DEEP R depends more on the temperature is that the rate of re-activation of connections is driven by the amplitude of the noise whereas they are decoupled in DEEP R. To summarize the results of an exhaustive parameter search, we found that  $\sqrt{2T\eta}$  should ideally be slightly below  $\alpha$ . In general high  $\theta_{min}$  leads to high performance but it also defines an approximate lower bound on the smallest reachable connectivity. This lower bound can be estimated by computing analytically the stationary distribution under rough approximations and the assumption that the gradient of the likelihood is zero. If  $p_{min}$  is the targeted lower connectivity bound, one needs  $\theta_{min} \approx -\frac{T(1-p_{min})}{\alpha p_{min}}$ .

For MNIST we used  $\alpha = 10^{-5}$  and  $T = \eta \frac{\alpha^2}{18}$  for all data points in Fig. 1 panel A and a range of values of  $\theta_{min}$  to scope across different ranges of connectivity lower bounds. In TIMIT and CIFAR-10 we used a simpler strategy which lead to a similar outcome, we fixed the relationships:  $\alpha = 3\sqrt{2\frac{T}{\eta}} = \frac{-1}{3}\theta_{min}$  and we varied only  $\alpha$  to produce the solutions shown in Fig. 1 panel B and Fig. 2.

**Re-implementing pruning and**  $\ell_1$ -shrinkage: To implement  $\ell_1$ -shrinkage (Tibshirani, 1996; Collins & Kohli, 2014), we applied the  $\ell_1$ -shrinkage operator  $\theta \leftarrow \text{relu}(|\theta| - \eta\alpha) \operatorname{sign}(\theta)$  after each gradient descent iteration. The performance of the algorithm is evaluated for different  $\alpha$  varying on a logarithmic scale to privilege a sparse connectivity or a high accuracy. For instance for MNIST in Figure 3.A we used  $\alpha$  of the form  $10^{-\frac{n}{2}}$  with n going from 4 to 12. The optimal parameter was n = 9.

We implemented the pruning described in Han et al. (2015b). This algorithm uses several phases: training - pruning - training, or one can also add another pruning iteration: training - pruning - training - pruning - training. We went for the latter because it increased performance. Each "training" phase is a complete training of the neural network with  $\ell_2$ -regularization<sup>1</sup>. At each "pruning" phase, the standard deviation of weights within a weight matrix  $w_{std}$  is computed and all active weights with absolute values smaller than  $qw_{std}$  are pruned (q is called the quality parameter). Grid search is used to optimize the  $\ell_2$ -regularization coefficient and quality parameter. The results for MNIST are reported in Figure 5.

<sup>&</sup>lt;sup>1</sup>To be fair with other algorithms, we did not allocate three times more training time to pruning, each "training" phase was performed for a third of the total number of epochs which was chosen much larger than necessary.

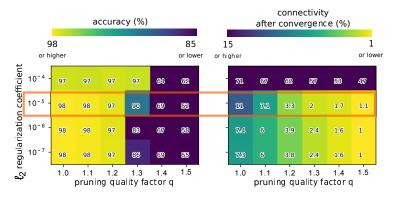


Figure 5: **Hyper-parameter search for the pruning algorithm according to Han et al. (2015b).** Each point of the grid represents a weight decay coefficient – quality factor pair. The number and the color indicate the performance in terms of accuracy (left) or connectivity (right). The red rectangle indicates the data points that were used in Fig. 3A.

**MNIST:** We used a standard feed forward network architecture with two hidden layers with 200 neurons each and rectified linear activation functions followed by a 10-fold softmax output. For all algorithms we used a learning rate of 0.05 and a batch size of 10 with standard stochastic gradient descent. Learning stopped after 10 epochs. All reported performances in this article are based on the classification error on the MNIST test set.

**CIFAR-10:** The official tutorial for convolutional networks of tensorflow<sup>2</sup> is used as a reference implementation. Its performance out-of-the-box provides the fully connected baseline. We used the values given in the tutorial for the hyper-parameters in all algorithms. In particular the layer-specific weight decay coefficients that interact with our algorithms were chosen from the tutorial for DEEP R, soft-DEEP R, pruning, and  $\ell_1$ -shrinkage.

In the fully connected baseline implementation, standard stochastic gradient descent was used with a decreasing learning rate initialized to 1 and decayed by a factor 0.1 every 350 epochs. Training was performed for one million iterations for all algorithms. For soft-DEEP R, which includes a temperature parameter, keeping a high temperature as the weight decays was increasing the rate of re-activation of connections. Even if intermediate solutions were rather sparse and efficient the solutions after convergence were always dense. Therefore, the weight decay was accompanied by annealing of the temperature T. This was done by setting the temperature to be proportional to the decaying  $\eta$ . This annealing was used for DEEP R and soft-DEEP R.

**TIMIT:** The TIMIT dataset was preprocessed and the LSTM architecture was chosen to reproduce the results from Greff et al. (2017). Input time series were formed by 12 MFCC coefficients and the log energy computed over each time frame. The inputs were then expanded with their first and second temporal derivatives. There are 61 different phonemes annotated in the TIMIT dataset, to report an error rate that is comparable to the literature we performed a standard grouping of the phonemes to generate 39 output classes (Lee & Hon, 1989; Graves et al., 2013; Greff et al., 2017). As usual, the dialect specific sentences were excluded (SA files). The phoneme error rate was computed as the proportion of misclassified frames.

A validation set and early stopping were necessary to train a network with dense connectivity matrix on TIMIT because the performance was sometimes unstable and it suddenly dropped during training as seen in Fig. 3D for  $\ell_1$ -shrinkage. Therefore a validation set was defined by randomly selecting 5% of the training utterances. All algorithms were trained for 40 epochs and the reported test error rate is the one at minimal validation error.

To accelerate the training in comparison the reference from Greff et al. (2017) we used mini-batches of size 32 and the ADAM optimizer (Kingma & Ba (2014)). This was also an opportunity to test the performance of DEEP R and soft-DEEP R with such a variant of gradient descent. The learning rate

<sup>&</sup>lt;sup>2</sup>TensorFlow version 1.3: www.tensorflow.org/tutorials/deep\_cnn

was set to 0.01 and we kept the default momentum parameters of ADAM, yet we found that changing the  $\epsilon$  parameter (as defined in Kingma & Ba (2014)) from  $10^{-8}$  to  $10^{-4}$  improved the stability of fully connected networks during training in this recurrent setup. As we could not find a reference that implemented  $\ell_1$ -shrinkage in combination with ADAM, we simply applied the shrinkage operator after each iteration of ADAM which might not be the ideal choice in theory. It worked well in practice as the minimal error rate was reached with this setup. The same type of  $\ell_1$  regularization in combination with ADAM was used for DEEP R and soft-DEEP R which lead to very sparse and efficient network solutions.

**Initialization of connectivity matrices:** We found that the performance of the networks depended strongly on the initial connectivity. Therefore, we followed the following heuristics to generate initial connectivity for DEEP R, soft-DEEP R and the control setup with fixed connectivity.

First, for the connectivity matrix of each individual layer, the zero entries were chosen with uniform probability. Second, for a given connectivity constraint we found that the learning time increased and the performance dropped if the initial connectivity matrices were not chosen carefully. Typically the performance dropped drastically if the output layer was initialized to be very sparse. Yet in most networks the number of parameters is dominated by large connectivity matrices to hidden layers. A basic rule of thumb that worked in our cases was to give an equal number of active connections to the large and intermediate weight matrices, whereas smaller ones - typically output layers - should be densely connected.

We suggest two approaches to refine this guess: One can either look at the statistics of the connectivity matrices after convergence of DEEP R or soft-DEEP R, or, if possible, the second alternative is to initialize once soft-DEEP R with a dense matrix and observe the connectivity matrix after convergence. In our experiments the connectivities after convergence were coherent with the rule of thumb described above and we did not need to pursue intensive search for ideal initial connectivity matrices.

For MNIST, the number of parameters in each layer was 235k, 30k and 1k from input to output. Using our rule of thumb, for a given global connectivity  $p_0$ , the layers were respectively initialized with connectivity  $0.75p_0$ ,  $2.3p_0$  and  $22.8p_0$ .

For CIFAR-10, the baseline network had two convolutional layers with filters of shapes  $5 \times 5 \times 3 \times 64$ and  $5 \times 5 \times 64 \times 64$  respectively, followed by two fully connected layer with weight matrices of shape  $2304 \times 384$  and  $384 \times 192$ . The last layer was then projected into a softmax over 10 output classes. The numbers of parameters per connectivity matrices were therefore 5k, 102k, 885k, 738k and 2k from input to output. The connectivity matrices were initialized with connectivity  $1, 8p_0, 0.8p_0, 8p_0$ , and 1.

For TIMIT, the connection matrix from the input to the hidden layer was of size  $39 \times 800$ , the recurrent matrix had size  $200 \times 800$  and the size of the output matrix was  $200 \times 39$ . Each of these three connectivity matrices were initialized with a connectivity of  $3p_0, p_0$ , and  $10p_0$  respectively.

**Initialization of weight matrices:** For CIFAR-10 the initialization of matrix coefficients was given by the reference implementation. For MNIST and TIMIT, the weight matrices were initialized with  $\theta = \frac{1}{\sqrt{n_{in}}} \mathcal{N}(0, 1) \mathbf{c}$  where  $n_{in}$  is the number of afferent neurons,  $\mathcal{N}(0, 1)$  samples from a centered gaussian with unit variance and **c** is a binary connectivity matrix.

It would not be good to initialize the parameters of all dormant connections to zero in soft-DEEP R. After a single noisy iteration, half of them would become active which would fail to initialize the network with a sparse connectivity matrix. To balance out this problem we initialized the parameters of dormant connections uniformly between the clipping value  $\theta_{min}$  and zero in soft-DEEP R.

**Parameters for Figure 4** The experiment provided in Figure 4 is a variant of our MNIST experiment where the target labels were shuffled after every training epoch. To make visible the generalization capability of DEEP R over a small number of epochs, we enhanced the noise exploration by setting a batch to 1 so that the connectivity matrices were updated at every time step. Also we used a larger network with 400 neurons in each hidden layer. The remaining parameters were similar to those used previously: the connectivity was constrained to 1% and the connectivity matrices were

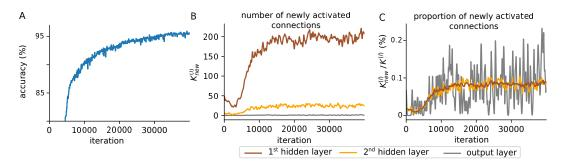


Figure 6: **Rewiring behavior of DEEP R. A)** Network performance versus training iteration (same as green line in Fig. 1A bottom, but for a network constrained to 1% connectivity). **B**) Absolute number of newly activated connections  $K_{new}^{(l)}$  to layer l = 1 (brown), l = 2 (orange), and the output layer (l = 3, gray) per iteration. Note that these layers have quite different numbers of potential connections  $K^{(l)}$ . **C**) Same as panel B but the number of newly activated connections are shown relative to the number of potential connections in the layer (values in panel C are smoothed with a boxcar filter over X iterations).

initialized with respective connectivities: 0.01, 0.01, and 0.1. The parameters of DEEP R were set to  $\eta = 0.05$ ,  $\alpha = 10^{-5}$  and  $T = \eta \frac{\alpha^2}{2}$ .

## **B** REWIRING DURING TRAINING ON MNIST

Fig. 6 shows the rewiring behavior of DEEP R per network layer for the feed-forward neural network trained on MNIST and the training run indicated by the small gray box around the green dot in Fig. 1A. Since it takes some iterations until the weights of connections that do not contribute to a reduction of the error are driven to 0, the number of newly established connections  $K_{new}^{(l)}$  in layer *l* is small for all layers initially. After this initial transient, the number of newly activated connections stabilized to a value that is proportional to the total number of potential connections in the layer (Fig. 1B). DEEP R continued to rewire connections even late in the training process.

# C DETAILS TO: CONVERGENCE PROPERTIES OF SOFT-DEEP R

Here we provide additional details on the convergence properties of the soft-DEEP R parameter update provided in Algorithm 2. We reiterate here Eq. (2):

$$d\theta_k = \beta \left. \frac{\partial}{\partial \theta_k} \log p^*(\boldsymbol{\theta} | \mathbf{X}, \mathbf{Y}^*) \right|_{\boldsymbol{\theta}^t} dt + \sqrt{2\beta T} \, d\mathcal{W}_k \,. \tag{4}$$

Discrete time updates can be recovered from the set of SDEs (4) by integration over a short time period  $\Delta t$ 

$$\Delta \theta_k = \eta \frac{\partial}{\partial \theta_k} \log p^*(\boldsymbol{\theta} | \mathbf{X}, \mathbf{Y}^*) + \sqrt{2\eta T} \,\nu_k, \tag{5}$$

where the learning rate  $\eta$  is given by  $\eta = \beta \Delta t$ .

We prove that the stochastic parameter dynamics Eq. (4) converges to the target distribution  $p^*(\theta)$  given in Eq. (1). The proof is analogous to the derivation given in Kappel et al. (2015; 2017). We reiterate the proof here for the special case of supervised learning. The fundamental property of the synaptic sampling dynamics Eq. (4) is formalized in Theorem 1 and proven below. Before we state the theorem, we briefly discuss its statement in simple terms. Consider some initial parameter setting  $\theta^0$ . Over time, the parameters change according to the dynamics (4). Since the dynamics include a noise term, the exact value of the parameters  $\theta(t)$  at some time t > 0 cannot be determined. However, it is possible to describe the exact distribution of parameters for each time t. We denote this distribution by  $p_{\text{FP}}(\theta, t)$ , where the "FP" subscript stands for "Fokker-Planck" since the evolution of this distribution is described by the Fokker-Planck equation (6) given below. Note that we make

the dependence of this distribution on time explicit in this notation. It can be shown that for the dynamics (6),  $p_{FP}(\theta, t)$  converges to a well-defined and unique *stationary distribution* in the limit of large t. To prove the convergence to the stationary distribution we show that it is kept invariant by the set of SDEs Eq. (4) and that it can be reached from any initial condition.

We now state Theorem 1 formally. To simplify notation we drop in the following the explicit time dependence of the parameters  $\theta$ .

**Theorem 1.** Let  $p^*(\theta | \mathbf{X}, \mathbf{Y}^*)$  be a strictly positive, continuous probability distribution over parameters  $\theta$ , twice continuously differentiable with respect to  $\theta$ , and let  $\beta > 0$ . Then the set of stochastic differential equations Eq. (4) leaves the distribution  $p^*(\theta)$  (1) invariant. Furthermore,  $p^*(\theta)$  is the unique stationary distribution of the sampling dynamics.

*Proof.* The stochastic differential equation Eq. (4) translates into a Fokker-Planck equation (Gardiner, 2004) that describes the evolution of the distribution over parameters  $\theta$ 

$$\frac{\partial}{\partial t} p_{\rm FP}(\boldsymbol{\theta}, t) = \sum_{k} -\frac{\partial}{\partial \theta_{k}} \left( \beta \, \frac{\partial}{\partial \theta_{k}} \log p^{*}(\boldsymbol{\theta} \,|\, \mathbf{X}, \mathbf{Y}^{*}) \right) p_{\rm FP}(\boldsymbol{\theta}, t) + \frac{\partial^{2}}{\partial \theta_{k}^{2}} \left( \beta \, T \, p_{\rm FP}(\boldsymbol{\theta}, t) \right), \quad (6)$$

where  $p_{\text{FP}}(\boldsymbol{\theta}, t)$  denotes the distribution over network parameters at time t. To show that  $p^*(\boldsymbol{\theta})$  leaves the distribution invariant, we have to show that  $\frac{\partial}{\partial t}p_{\text{FP}}(\boldsymbol{\theta}, t) = 0$  (i.e.,  $p_{\text{FP}}(\boldsymbol{\theta}, t)$  does not change) if we set  $p_{\text{FP}}(\boldsymbol{\theta}, t)$  to  $p^*(\boldsymbol{\theta})$ . Plugging in the presumed stationary distribution  $p^*(\boldsymbol{\theta})$  for  $p_{\text{FP}}(\boldsymbol{\theta}, t)$  on the right hand side of Eq. (6), one obtains

$$\begin{split} \frac{\partial}{\partial t} p_{\text{FP}}(\boldsymbol{\theta}, t) &= \sum_{k} -\frac{\partial}{\partial \theta_{k}} \left( \beta \, \frac{\partial}{\partial \theta_{k}} \log p^{*}(\boldsymbol{\theta} \, | \, \mathbf{X}, \mathbf{Y}^{*}) \, p^{*}(\boldsymbol{\theta}) \right) + \frac{\partial^{2}}{\partial \theta_{k}^{2}} \left( \beta \, T \, p^{*}(\boldsymbol{\theta}) \right) \\ &= \sum_{k} -\frac{\partial}{\partial \theta_{k}} \left( \beta \, p^{*}(\boldsymbol{\theta}) \, \frac{\partial}{\partial \theta_{k}} \log p^{*}(\boldsymbol{\theta} \, | \, \mathbf{X}, \mathbf{Y}^{*}) \right) + \frac{\partial}{\partial \theta_{k}} \left( \beta \, T \, \frac{\partial}{\partial \theta_{k}} p^{*}(\boldsymbol{\theta}) \right) \\ &= \sum_{k} -\frac{\partial}{\partial \theta_{k}} \left( \beta \, p^{*}(\boldsymbol{\theta}) \, \frac{\partial}{\partial \theta_{k}} \log p^{*}(\boldsymbol{\theta} \, | \, \mathbf{X}, \mathbf{Y}^{*}) \right) + \frac{\partial}{\partial \theta_{k}} \left( \beta \, T \, p^{*}(\boldsymbol{\theta}) \, \frac{\partial}{\partial \theta_{k}} \log p^{*}(\boldsymbol{\theta}) \right) , \end{split}$$

which by inserting  $p^*(\theta) = \frac{1}{Z} p^*(\theta | \mathbf{X}, \mathbf{Y}^*)^{\frac{1}{T}}$ , with normalizing constant Z, becomes

$$\begin{split} \frac{\partial}{\partial t} p_{\mathrm{FP}}(\boldsymbol{\theta}, t) &= \frac{1}{\mathcal{Z}} \sum_{k} -\frac{\partial}{\partial \theta_{k}} \left( \beta \, p^{*}(\boldsymbol{\theta}) \, \frac{\partial}{\partial \theta_{k}} \log p^{*}(\boldsymbol{\theta} \, | \, \mathbf{X}, \mathbf{Y}^{*}) \right) \\ &+ \frac{\partial}{\partial \theta_{k}} \left( \beta \, T \, p^{*}(\boldsymbol{\theta}) \, \frac{1}{T} \frac{\partial}{\partial \theta_{k}} \log p^{*}(\boldsymbol{\theta} \, | \, \mathbf{X}, \mathbf{Y}^{*}) \right) \, = \, \sum_{k} 0 \, = \, 0 \, . \end{split}$$

This proves that  $p^*(\theta)$  is a stationary distribution of the parameter sampling dynamics Eq. (4). Since  $\beta$  is strictly positive, this stationary distribution is also unique (see Section 3.7.2 in Gardiner (2004)).

The unique stationary distribution of Eq. (6) is given by  $p^*(\theta) = \frac{1}{\mathcal{Z}} p^*(\theta | \mathbf{X}, \mathbf{Y}^*)^{\frac{1}{T}}$ , i.e.,  $p^*(\theta)$  is the only solution for which  $\frac{\partial}{\partial t} p_{\text{FP}}(\theta, t)$  becomes 0, which completes the proof.

The updates of the soft-DEEP R algorithm (Algorithm 2) can be written as

$$\Delta \theta_k = \begin{cases} \sqrt{2T\eta} \,\nu_k & \text{if } \theta_k < 0 \text{ (dormant connection)} \\ -\eta \frac{\partial}{\partial \theta_k} E_{\mathbf{X}, \mathbf{Y}^*}(\boldsymbol{\theta}) - \eta \alpha + \sqrt{2T\eta} \,\nu_k & \text{otherwise.} \end{cases}$$
(7)

Eq. (7) is a special case of the general discrete parameter dynamics (5). To see this we apply Bayes' rule to expand the derivative of the log posterior into the sum of the derivatives of the prior and the likelihood:

$$\frac{\partial}{\partial \theta_k} \log p^*(\boldsymbol{\theta} | \mathbf{X}, \mathbf{Y}^*) = \frac{\partial}{\partial \theta_k} \log p_{\mathcal{S}}(\boldsymbol{\theta}) + \frac{\partial}{\partial \theta_k} \log p_{\mathcal{N}}(\mathbf{Y}^* | \mathbf{X}, \boldsymbol{\theta})$$

such that we can rewrite Eq. (5)

$$\Delta \theta_k = \eta \left( \frac{\partial}{\partial \theta_k} \log p_{\mathcal{S}} \left( \boldsymbol{\theta} \right) + \frac{\partial}{\partial \theta_k} \log p_{\mathcal{N}} \left( \mathbf{Y}^* \, | \, \mathbf{X}, \boldsymbol{\theta} \right) \right) + \sqrt{2\eta T} \, \nu_k, \tag{8}$$

To include automatic network rewiring in our deep learning model we adopt the approach described in Kappel et al. (2015). Instead of using the network parameters  $\boldsymbol{\theta}$  directly to determine the synaptic weights of network  $\mathcal{N}$ , we apply a nonlinear transformation  $w_k = f(\theta_k)$  to each connection k, given by the function

$$w_k = f(\theta_k) = \frac{1}{\gamma} \log \left( 1 + \exp(\gamma s_k \theta_k) \right) , \qquad (9)$$

where  $s_k \in \{1, -1\}$  is a parameter that determines the sign of the connection weight and  $\gamma > 0$  is a constant parameter that determines the smoothness of the mapping. In the limit of large  $\gamma$  Eq. (9) converges to the rectified linear function

$$w_k = f(\theta_k) = \begin{cases} 0 & \text{if } \theta_k < 0 \quad (dormant \ connection) \\ s_k \theta_k & \text{else} \quad (active \ connection) \end{cases},$$
(10)

such that all connections with  $\theta_k < 0$  are not functional.

Using this, the gradient of the log-likelihood function  $\frac{\partial}{\partial \theta_k} \log p_{\mathcal{N}} (\mathbf{Y}^* | \mathbf{X}, \boldsymbol{\theta})$  in Eq. (8) can be written as  $\frac{\partial}{\partial \theta_k} \log p_{\mathcal{N}} (\mathbf{Y}^* | \mathbf{X}, \boldsymbol{\theta}) = \frac{\partial}{\partial \theta_k} f(\theta_k) \frac{\partial}{\partial \theta_k} E_{\mathbf{X}, \mathbf{Y}^*}(\boldsymbol{\theta})$  which for our choice of  $f(\theta_k)$ , Eqs. (9), becomes

$$\frac{\partial}{\partial \theta_k} \log p_{\mathcal{N}} \left( \mathbf{Y}^* \,|\, \mathbf{X}, \boldsymbol{\theta} \right) = \sigma(\gamma \, s_k \, \theta_k) \, s_k \, \frac{\partial}{\partial \theta_k} E_{\mathbf{X}, \mathbf{Y}^*}(\boldsymbol{\theta}) \,, \tag{11}$$

where  $\sigma(x) = \frac{1}{1+e^{-x}}$  denotes the sigmoid function. The error gradient  $\frac{\partial}{\partial \theta_k} E_{\mathbf{X},\mathbf{Y}^*}(\boldsymbol{\theta})$  can be computed using standard Error Backpropagation Neal (1992); Rumelhart et al. (1985).

Theorem 1 requires that Eq. (11) is twice differentiable, which is true for any finite value for  $\gamma$ . In our simulations we used the limiting case of large  $\gamma$  such that dormant connections are actually mapped to zero weight. In this limit, one approaches the simple expression

$$\frac{\partial}{\partial \theta_k} \log p_{\mathcal{N}} \left( \mathbf{Y}^* \, | \, \mathbf{X}, \boldsymbol{\theta} \right) = \begin{cases} 0 & \text{if } \theta_k \leq 0\\ s_k \frac{\partial}{\partial \theta_k} E_{\mathbf{X}, \mathbf{Y}^*}(\boldsymbol{\theta}) & \text{else} \end{cases}$$
(12)

Thus, the gradient (12) vanishes for dormant connections ( $\theta_k < 0$ ). Therefor changes of dormant connections are independent of the error gradient.

This leads to the parameter updates of the soft-DEEP R algorithm given by Eq. (7). The term  $\sqrt{2T\eta} \nu_k$  results from the diffusion term  $W_k$  integrated over  $\Delta t$ , where  $\nu_k$  is a Gaussian random variable with zero mean and unit variance. The term  $-\eta\alpha$  results from the exponential prior distribution  $p_S(\theta)$  (the  $\ell_1$ -regularization). Note that this prior is not differentiable at 0. In (7) we approximate the gradient by assuming it to be zero at  $\theta_k = 0$  and below. Thus, parameters on the negative axis are only driven by a random walk and parameter values might therefore diverge to  $-\infty$ . To fix this problem we introduced a reflecting boundary at  $\theta_{\min}$  (parameters were clipped at this value). Another potential solution would be to use a different prior distribution that also effects the negative axis, however we found that Eq. (7) produces very good results in practice.

# D ANALYSIS OF CONVERGENCE OF THE DEEP R ALGORITHM

Here we provide additional details to the convergence properties of the DEEP R algorithm. To do so we formulate the algorithm in terms of a Markov chain that evolves the parameters  $\theta$  and the connectivity constraints (listed in Algorithm 3). Each application of the Markov transition operators corresponds to one iteration of the DEEP R algorithm. We show that the distribution of parameters and network connectivities over the iterations of DEEP R converges to the stationary distribution Eq. (3).

Each iteration of DEEP R corresponds to two update steps, which we formally describe in Algorithm 3 using the Markov transition operators  $\mathcal{T}_{\theta}$  and  $\mathcal{T}_{\mathbf{c}}$  and the binary constraint vector  $\mathbf{c} \in \{0, 1\}^K$  with elements  $c_k$ , where  $c_k = 1$  represents an active connection k.  $\mathbf{c}$  is a constraint on the dynamics, i.e., all connections k for which  $c_k = 0$  have to be dormant in the evolution of the parameters. The transition operators are conditional probability distributions from which in each iteration new samples for  $\theta$  and  $\mathbf{c}$  are drawn for given values from the previous time step ( $\theta'$  and  $\mathbf{c}'$ ).

1 given: initial values  $\theta'$ ,  $\mathbf{c}'$  with  $|\mathbf{c}'| = M$ ; 2 for i in  $[1, N_{iterations}]$  do 3  $\theta \sim \mathcal{T}_{\theta}(\theta|\theta', \mathbf{c}')$ ; 4  $\mathbf{c} \sim \mathcal{T}_{\mathbf{c}}(\mathbf{c}|\theta)$ ; 5  $\theta' \leftarrow \theta, \mathbf{c}' \leftarrow \mathbf{c}$ ;



Algorithm 3: A reformulation of Algorithm 1 that is used for the proof in Theorem 2. Markov transition operators  $\mathcal{T}_{\theta}(\theta|\theta', \mathbf{c}')$  and  $\mathcal{T}_{\mathbf{c}}(\mathbf{c}|\theta)$  are applied for parameter updates in each iteration. The transition operator  $\mathcal{T}_{\theta}(\theta|\theta', \mathbf{c}')$  updates  $\theta$  and corresponds to line 3,  $\mathcal{T}_{\mathbf{c}}(\mathbf{c}|\theta)$  updates the connectivity constraint vector  $\mathbf{c}$  and corresponds to lines 4,7 and 8 of Algorithm 1.  $\theta'$  and  $\mathbf{c}'$  denote the parameter vector and connectivity constraint of the previous time step, respectively.

- 1. *Parameter update*: The transition operator  $\mathcal{T}_{\theta}(\theta|\theta', \mathbf{c}')$  updates all parameters  $\theta_k$  for which  $c_k = 1$  (that are active). The operator is realized by advancing the SDE (2) for a small time step  $\Delta t$  (line 3 of Algorithm 3).
- 2. Connectivity update: for all parameters  $\theta_k$  that are dormant, set  $c_k = 0$  and randomly select an element  $c_l$  which is currently 0 and set it to 1. This corresponds to line 3 of Algorithm 3 and is realized by drawing a new c from  $\mathcal{T}_{\mathbf{c}}(\mathbf{c}|\boldsymbol{\theta})$ .

The constraint imposed by  $\mathbf{c}$  on  $\boldsymbol{\theta}$  is formalized through the deterministic binary function  $\mathcal{C}(\boldsymbol{\theta}, \mathbf{c}) \in \{0, 1\}$  which is 1 if the parameters  $\boldsymbol{\theta}$  are compatible with the constraint vector  $\mathbf{c}$  and 0 otherwise. This is expressed as (with  $\Rightarrow$  denoting the Boolean implication):

$$\mathcal{C}(\boldsymbol{\theta}, \mathbf{c}) = \begin{cases} 1 & \text{if for all } k, 1 \le k \le K : \ c_k = 0 \implies \theta_k < 0 \\ 0 & \text{else} \end{cases}$$
(13)

The constraint  $C(\theta, \mathbf{c})$  is fulfilled if all connections k with  $c_k = 0$  are dormant ( $\theta_k < 0$ ).

Note that the transition operator  $\mathcal{T}_{\mathbf{c}}(\mathbf{c}|\boldsymbol{\theta})$  depends only on the parameter vector  $\boldsymbol{\theta}$ . It samples a new  $\mathbf{c}$  with uniform probability among the constraint vectors that are compatible with the current set of parameters  $\boldsymbol{\theta}$ . We write the number of possible vectors  $\mathbf{c}$  that are compatible with  $\boldsymbol{\theta}$  as  $\mu(\boldsymbol{\theta})$ , given by the binomial coefficient (the number of possible selections that fulfill the constraint of new active connections)

$$\mu(\boldsymbol{\theta}) = \sum_{\mathbf{c} \in \boldsymbol{\chi}} \mathcal{C}(\boldsymbol{\theta}, \mathbf{c}) = \binom{K - |\boldsymbol{\theta} \ge 0|}{M - |\boldsymbol{\theta} \ge 0|}, \quad \text{with} \quad \boldsymbol{\chi} = \left\{ \boldsymbol{\xi} \in \{0, 1\}^K \mid |\boldsymbol{\xi}| = M \right\}, \quad (14)$$

where  $|\mathbf{c}|$  denotes the number of non-zero elements in  $\mathbf{c}$  and  $\boldsymbol{\chi}$  is the set of all binary vectors with exactly M elements of value 1. Using this we can define the operator  $\mathcal{T}_{\mathbf{c}}(\mathbf{c}|\boldsymbol{\theta})$  as:

$$\mathcal{T}_{\mathbf{c}}(\mathbf{c}|\boldsymbol{\theta}) = \frac{1}{\mu(\boldsymbol{\theta})} \sum_{\boldsymbol{\xi} \in \boldsymbol{\chi}} \delta(\mathbf{c} - \boldsymbol{\xi}) \, \mathcal{C}(\boldsymbol{\theta}, \mathbf{c}) \tag{15}$$

where  $\delta$  denotes the vectorized Kronecker delta function, with  $\delta(\mathbf{0}) = 1$  and 0 else. Note that Eq. (15) assigns non-zero probability only to vectors **c** that are zero for elements k for which  $\theta_k < 0$  is true (assured by the second term). In addition vectors **c** have to fulfill  $|\mathbf{c}| = M$ . Therefore, sampling from this operator introduces randomly new connection for the number of missing ones in  $\boldsymbol{\theta}$ . This process models the *connectivity update* of Algorithm 3.

The transition operator  $\mathcal{T}_{\theta}(\theta|\theta', \mathbf{c}')$  in Eq. (17) evolves the parameter vector  $\theta$  under the constraint  $\mathbf{c}$ , i.e., it produces parameters confined to the connectivity constraint. We first consider a general operator that leaves some constrained distribution  $\pi(\theta | \mathbf{c})$  invariant and we will later discuss the special case of using a constrained version of the posterior distribution  $p^*(\theta | \mathbf{c}, \mathbf{X}, \mathbf{Y}^*)$ . We assume that we can write the stationary distribution of the operator  $\mathcal{T}_{\theta}$  as

$$\pi(\boldsymbol{\theta} \,|\, \mathbf{c}) = \frac{1}{\mathcal{Z}} \pi(\boldsymbol{\theta}) \, \mathcal{C}(\boldsymbol{\theta}, \mathbf{c}) , \qquad (16)$$

with normalizer  $\mathcal{Z}$  and where  $\pi(\theta)$  is some distribution over  $\theta$  that may not obey the constraint  $\mathcal{C}(\theta, \mathbf{c})$ .

The Markov transition operators are performed one after the other so that the total update can be written in terms of the compound operator  $\mathcal{T}$ 

$$\mathcal{T}(\boldsymbol{\theta}, \mathbf{c}|\boldsymbol{\theta}', \mathbf{c}') = \mathcal{T}_{\mathbf{c}}(\mathbf{c}|\boldsymbol{\theta})\mathcal{T}_{\boldsymbol{\theta}}(\boldsymbol{\theta}|\boldsymbol{\theta}', \mathbf{c}') .$$
(17)

Applying the compound operator  $\mathcal{T}$  given by Eq. (17) corresponds to advancing the parameters for a single iteration of Algorithm 3.

Using these definitions a general theorem can be enunciated for arbitrary distributions  $\pi(\theta | \mathbf{c})$  of the form (16). The following theorem states that the distribution of variable pairs  $\mathbf{c}$  and  $\theta$  that is left stationary by the operator  $\mathcal{T}$  is the product of Eq. (16) and a uniform prior  $p_{\mathcal{C}}(\mathbf{c})$  over the constraint vectors which have M active connections. This prior is formally defined as

$$p_{\mathcal{C}}(\mathbf{c}) = \frac{1}{|\boldsymbol{\chi}|} \sum_{\boldsymbol{\xi} \in \boldsymbol{\chi}} \delta(\mathbf{c} - \boldsymbol{\xi}) , \qquad (18)$$

with  $\chi$  as defined in (14).

The main theorem to analyze the dynamics of Algorithm 3 can now be written as

**Theorem 2.** Let  $\mathcal{T}_{\theta}(\theta|\theta', \mathbf{c})$  be the transition operator of a Markov chain over  $\theta$  with stationary distribution  $\pi(\theta|\mathbf{c})$  of the form (16). Let  $\mathcal{T}_{\mathbf{c}}(\mathbf{c}|\theta)$  be defined by Eq. (15). Then the Markov chain over  $\theta$  and  $\mathbf{c}$  with transition operator

$$\mathcal{T}(\boldsymbol{\theta}, \mathbf{c}|\boldsymbol{\theta}', \mathbf{c}') = \mathcal{T}_{\mathbf{c}}(\mathbf{c}|\boldsymbol{\theta})\mathcal{T}_{\boldsymbol{\theta}}(\boldsymbol{\theta}|\boldsymbol{\theta}', \mathbf{c}')$$
(19)

leaves the stationary distribution

$$p^*(\boldsymbol{\theta}, \mathbf{c}) = \pi(\boldsymbol{\theta}|\mathbf{c}) p_{\mathcal{C}}(\mathbf{c})$$
(20)

invariant. Under the assumption that  $\mathcal{T}_{\theta}(\theta|\theta', \mathbf{c})$  maintains for each parameter  $\theta_k$  a non-zero probability of reaching negative values, the stationary distribution is also unique.

*Proof.* Theorem 2 holds for  $\mathcal{T}_{\mathbf{c}}$  in combination with any operator  $\mathcal{T}_{\theta}$  that updates  $\theta$  that can be written in the form (16). We prove Theorem 2 by proving the following equality to show that  $\mathcal{T}$  leaves (20) invariant:

$$\sum_{\mathbf{c}'} \int \mathcal{T}(\boldsymbol{\theta}, \mathbf{c} | \boldsymbol{\theta}', \mathbf{c}') \, p^*(\boldsymbol{\theta}', \mathbf{c}') \, \mathrm{d}\boldsymbol{\theta}' = p^*(\boldsymbol{\theta}, \mathbf{c}) \,.$$
(21)

We expand the left-hand term using Eq. (19) and Eq. (20)

$$\sum_{\mathbf{c}'} \int \mathcal{T}(\boldsymbol{\theta}, \mathbf{c} | \boldsymbol{\theta}', \mathbf{c}') \, p^*(\boldsymbol{\theta}', \mathbf{c}') \, \mathrm{d}\boldsymbol{\theta}' = \sum_{\mathbf{c}'} \int \mathcal{T}_{\mathbf{c}}(\mathbf{c} | \boldsymbol{\theta}) \mathcal{T}_{\boldsymbol{\theta}}(\boldsymbol{\theta} | \boldsymbol{\theta}', \mathbf{c}') \, \pi(\boldsymbol{\theta}' | \mathbf{c}') p_{\mathcal{C}}(\mathbf{c}') \, \mathrm{d}\boldsymbol{\theta}' \,.$$
(22)

Since  $\mathcal{T}_{\mathbf{c}}$  does not depend on  $\theta'$ , one can pull it out of the integral and then marginalize over  $\theta'$  by observing that  $\pi(\theta|\mathbf{c}')$  is by definition the stationary distribution of  $\mathcal{T}_{\theta}(\theta|\theta', \mathbf{c}')$ :

$$\sum_{\mathbf{c}'} \int \mathcal{T}(\boldsymbol{\theta}, \mathbf{c} | \boldsymbol{\theta}', \mathbf{c}') \, p^*(\boldsymbol{\theta}', \mathbf{c}') \, \mathrm{d}\boldsymbol{\theta}' = \mathcal{T}_{\mathbf{c}}(\mathbf{c} | \boldsymbol{\theta}) \sum_{\mathbf{c}'} \int \mathcal{T}_{\boldsymbol{\theta}}(\boldsymbol{\theta} | \boldsymbol{\theta}', \mathbf{c}') \, \pi(\boldsymbol{\theta}' | \mathbf{c}') p_{\mathcal{C}}(\mathbf{c}') \, \mathrm{d}\boldsymbol{\theta}'$$
(23)

$$= \mathcal{T}_{\mathbf{c}}(\mathbf{c}|\boldsymbol{\theta}) \sum_{\mathbf{c}'} \pi(\boldsymbol{\theta}|\mathbf{c}') p_{\mathcal{C}}(\mathbf{c}') .$$
(24)

What remains to be done is to marginalize over  $\mathbf{c}'$  and to relate the result to the stationary distribution  $p^*(\boldsymbol{\theta}, \mathbf{c}) = \pi(\boldsymbol{\theta}|\mathbf{c})p_{\mathcal{C}}(\mathbf{c})$ . First we replace  $\mathcal{T}_{\mathbf{c}}$  with its definition Eq. (15):

$$\mathcal{T}_{\mathbf{c}}(\mathbf{c}|\boldsymbol{\theta}) \sum_{\mathbf{c}'} \pi(\boldsymbol{\theta}|\mathbf{c}') p_{\mathcal{C}}(\mathbf{c}') = \left(\frac{1}{\mu(\boldsymbol{\theta})} \sum_{\boldsymbol{\xi} \in \boldsymbol{\chi}} \delta(\mathbf{c} - \boldsymbol{\xi})\right) \mathcal{C}(\boldsymbol{\theta}, \mathbf{c}) \sum_{\mathbf{c}'} \pi(\boldsymbol{\theta}|\mathbf{c}') p_{\mathcal{C}}(\mathbf{c}')$$

We can now replace the sum over  $\boldsymbol{\xi}$  using Eq. (15)

$$\mathcal{T}_{\mathbf{c}}(\mathbf{c}|\boldsymbol{\theta}) \sum_{\mathbf{c}'} \pi(\boldsymbol{\theta}|\mathbf{c}') p_{\mathcal{C}}(\mathbf{c}') = \frac{|\boldsymbol{\chi}|}{\mu(\boldsymbol{\theta})} p_{\mathcal{C}}(\mathbf{c}) \mathcal{C}(\boldsymbol{\theta}, \mathbf{c}) \sum_{\mathbf{c}'} \pi(\boldsymbol{\theta}|\mathbf{c}') p_{\mathcal{C}}(\mathbf{c}') .$$

From Eq. (14), Eq. (16) and Eq. (18) we find the equalities  $\sum_{\mathbf{c}'} \pi(\boldsymbol{\theta} | \mathbf{c}') p_{\mathcal{C}}(\mathbf{c}') = \frac{1}{Z} \pi(\boldsymbol{\theta}) \sum_{\mathbf{c}'} \mathcal{C}(\boldsymbol{\theta}, \mathbf{c}') p_{\mathcal{C}}(\mathbf{c}') = \frac{1}{Z} \frac{\mu(\boldsymbol{\theta})}{|\boldsymbol{\chi}|} \pi(\boldsymbol{\theta})$ . Using this we get

$$\mathcal{T}_{\mathbf{c}}(\mathbf{c}|\boldsymbol{\theta}) \sum_{\mathbf{c}'} \pi(\boldsymbol{\theta}|\mathbf{c}') p_{\mathcal{C}}(\mathbf{c}') = \frac{|\boldsymbol{\chi}|}{\mu(\boldsymbol{\theta})} p_{\mathcal{C}}(\mathbf{c}) \, \mathcal{C}(\boldsymbol{\theta}, \mathbf{c}) \, \frac{1}{\mathcal{Z}} \frac{\mu(\boldsymbol{\theta})}{|\boldsymbol{\chi}|} \pi(\boldsymbol{\theta})$$

Finally using again Eq. (16), i.e.  $\frac{1}{Z} \pi(\theta) C(\theta, \mathbf{c}) = \pi(\theta | \mathbf{c})$ 

$$\mathcal{T}_{\mathbf{c}}(\mathbf{c}|\boldsymbol{\theta}) \sum_{\mathbf{c}'} \pi(\boldsymbol{\theta}|\mathbf{c}') p_{\mathcal{C}}(\mathbf{c}') = \pi(\boldsymbol{\theta}|\mathbf{c}) p_{\mathcal{C}}(\mathbf{c}) = p^*(\boldsymbol{\theta},\mathbf{c}) .$$

This shows that the stationary distribution Eq. (20) is invariant under the compound operator (19). Under the assumption that  $\mathcal{T}_{\theta}(\theta|\theta', \mathbf{c}')$  allows each parameter  $\theta_k$  to become negative with non-zero probability, the stationary distribution is also unique. This can be seen by noting that under this assumption each connection will become dormant sooner or later and thus each state in  $\mathbf{c}$  can be reached from any state  $\mathbf{c}'$ . The Markov chain is therefore irreducible and the stationary distribution is unique.

What remains to be shown is that the transition operator  $\mathcal{T}_{\theta}(\theta|\theta', \mathbf{c}')$  with stationary distribution  $\pi(\theta|\mathbf{c}')$  of the form Eq. (16) can be constructed for our case of supervised learning  $\pi(\theta|\mathbf{c}') = p^*(\theta|\mathbf{c}', \mathbf{X}, \mathbf{Y}^*)$  and that it corresponds to the implementation of DEEP R.

A transition operator  $\mathcal{T}_{\theta}(\theta|\theta')$  without the constraint, with stationary distribution  $p^*(\theta|\mathbf{X}, \mathbf{Y}^*)$  can be constructed by letting the parameters  $\theta$  advance according to (5) for a short time  $\Delta t$ . Therefore the transition operator  $\mathcal{T}_{\theta}(\theta|\theta')$  for this process is given by the Fokker-Planck equation (6) evaluated at  $\Delta t$  with parameters set initially to  $\theta'$ . This corresponds to the updates for the soft-DEEP R algorithm.

For the constrained transition operator  $\mathcal{T}_{\theta}(\theta|\theta', \mathbf{c}')$  in Eq. (17) we use that by construction the dynamics of dormant connections is independent from the error gradient in DEEP R for small  $\Delta t$ , and in fact all dormant connections are independent from each other. This can be seen by noting that the error gradient disappears in the update equations for dormant connections in (7), which is a result of our choice of mapping function from  $\theta$  to  $\mathbf{w}$  given in Eq. (10). Therefore, under the constraint  $\mathcal{C}(\theta, \mathbf{c})$  it is sufficient to compute the updates only for  $\theta_k$  with  $c_k = 1$  and simply redraw parameter values for connections with  $c_k = 0$  from the support of the stationary distribution  $p^*(\theta|\mathbf{X}, \mathbf{Y}^*)$ on the negative axis once they become active again. The stationary distribution of this transition operator is given by the constrained posterior distribution

$$p^{*}(\boldsymbol{\theta}|\mathbf{c}, \mathbf{X}, \mathbf{Y}^{*}) = \frac{1}{\mathcal{Z}} p^{*}(\boldsymbol{\theta}|\mathbf{X}, \mathbf{Y}^{*}) \mathcal{C}(\boldsymbol{\theta}, \mathbf{c}) .$$
(25)

The constraint  $C(\theta, \mathbf{c})$  for this process is fulfilled since connections become dormant only if they go below 0 and the process keeps them at this value.

For negative parameters values, the stationary distribution depends only on the choice of the prior distribution  $p_S(\theta)$  and can be constructed in a way that is easily computable. In Algorithm (1) we implement this by instantaneously setting connections to 0 as soon as they become active. We found that this process works very well in practice since it makes most effective use of the connections and for a strong enough  $\ell_1$  regularization, connections that are not useful will disappear soon after their introduction.

Furthermore, it is also not necessary to memorize the values of dormant parameters for the DEEP R algorithm. This also follows from our choice of mapping function from  $\theta$  to w given in Eq. (10). All parameters  $\theta_k \leq 0$  are mapped to  $w_k = 0$  and they only become active once  $\theta_k$  randomly crosses to the positive side. Since, by construction parameter updates for dormant synapses are independent of the error gradient, it is sufficient to randomly introduce these connections according to the stationary distribution over parameter values on the negative axis.

## REFERENCES

Gardiner, C.W. (2004). Handbook of Stochastic Methods. 3rd ed. Springer.

- Kappel, D., Habenschuss, S., Legenstein, R., and Maass, W. (2015). Network plasticity as Bayesian inference. *PLoS Computational Biology*, 11:e1004485.
- Kappel, D., Legenstein, R., Habenschuss, S., Hsieh, M., and Maass, W. (2017) Reward-based stochastic self-configuration of neural circuits. *arXiv preprint*, arXiv:1704.04238.
- Neal, R. M. (1992). Bayesian training of backpropagation networks by the hybrid monte carlo method. Technical report, University of Toronto.
- Rumelhart, D. E., Hinton, G. E., and Williams, R. J. (1985). Learning internal representations by error propagation. Technical report, DTIC Document.

This figure "figure\_3.png" is available in "png" format from:

http://arxiv.org/ps/1711.05136v1